Encol

RICHMOND® WATER HEATERS

Richmond[®] Encore[®] L-Series Super High-Efficiency Condensing Boilers

FLEXIBLE INSTALLATION

- Moveable combustion air intake (left/ right) and ability to flex vent in existing B-vent
- Extra long pipe fittings with notched sides for easy gripping with wrench
- Only 4 moving parts Fan, Pump, Gas Valve, and Damper
- Universal shared platform parts Easily diagnose and service with common parts for all L-Series units


KEY FEATURES

- Innovative single pass Labyrinth Heat Exchanger with Integrated copper waterways ensures maximum heat transfer and minimal heat loss
- Built-in ECM variable speed, high efficiency boiler pump
- Built-in Illuminated Touchscreen
 Control Panel
- Outdoor reset technology increases efficiency by lowering water temperature automatically
- Wireless cascading using RF balances workload of each unit for longer life
- ENERGY STAR[®] certified with up to 96% AFUE and ASME-rated

Specifications

MODEL NO.		RMHBH-L99i	RMHBH-L120i
Input Rate	MAX	99,000 BTU/h	120,000 BTU/h
	MIN	15,500 BTU/h	13,650 BTU/h
Output Rate	MAX	89,000 BTU/h	108,000 BTU/h
	MIN	14,800 BTU/h	13,000 BTU/h
AFUE		96%	95%
Gas Pressure (Nat Gas or LP gas)	МАХ	14" WC	
	MIN	4" WC	
Power Supply		120V/60Hz	
Weight lbs. (empty)		85	
Pressure vessel water content - USG		0.5	
Boiler Flow Rate – GPM	MAX	10	11
Boller Flow Rate - GFM	MIN	2	
Water Pressure	MAX	43.5psi	
	MIN	8psi	
Maximum Altitude		10,100 ft	
Ambient temperature – Low (°F)		32°	
Ambient temperature – High (°F)		122°	
Max relative humidity (non-condensing)		90%	
Temperature Range		51°F - 194°F	
Gas Connection		3/4" Male NPT	
Max equivalent vent length 2" (each side) ²		65'	
Max equivalent vent length 3" each side)		120'	
Ultra Low NOx		Meets 14 ng/J NOx requirements - SCAQMD Rule 1146.2 compliant	
Warranty ¹		10-Year Heat Exchanger, 5-Year Parts, 1-Year Labor	

¹See Warranty Certificate for complete information. ²Approximate input derate of 5 - 16% at 2" maximum vent length.



RMHBH-L99i & RMHBH-L120i Indoor Direct Vent 99,000-120,000 BTU/h Natural Gas/LP Convertible

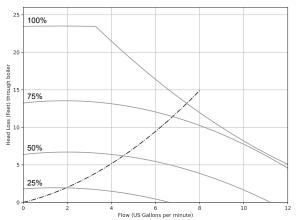




5 m

Richmond[®] Encore[®] L-Series Super High-Efficiency Condensing Boilers

View the boiler head loss - L-Series RMHBH-L99i & RMHBH-L120i



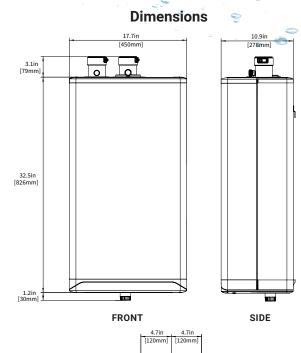
Specifications

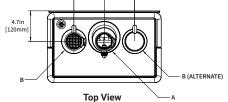
VENTING	MAX EQUIVALENT LENGTH	
Schedule 40 PVC, CPVC, or Polypropylene	(each side)	
2"	65 ¹²	
3"	120'	
2" or 3" 90° Long Sweep Vent Elbow	Allow 5 equivalent feet	
2" or 3" 90° Short Sweep Vent Elbow	Allow 8 equivalent feet	
2" or 3" 45° Vent Elbow	Allow 3 equivalent feet	
Polypropylene		
PPs 87-90° Elbow	Allow 8 equivalent feet	
Flex PPs		
3" PPs Flex	35' Actual (Equivalent = Actual x 1.4)	

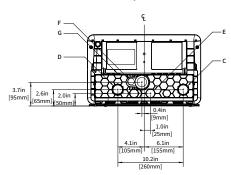
²Approximate input derate of 5 - 16% at 2" maximum vent length.

SURFACE	MIN. DISTANCE FROM COMBUSTIBLE SURFACES	RECOMMENDED DISTANCE FOR INSTALLATION AND SERVICE	
Front	2"	24"	
Rear	0"	0"	
Left Side	1.5″	6″	
Right Side	4"	6"	
Тор	2"	24"	
Bottom	8"	24"	

	PIPING CONNECTIONS	DIMENSION	
A	Exhaust Outlet	2" Schedule 40 PVC	
В	Combustion Air Inlet	2" Schedule 40 PVC	
С	Heating Water Inlet	1" Male NPT	
D	Heating Water Outlet	1" Male NPT	
E	Gas Inlet	3/4" Male NPT	
F	Condensate Outlet	3/4" Hose	
G	Control Wiring	7/16" Rubber Plug	







Bottom View

Parts & Accessories

Floor Stand	Service Parts Kit	EZ Pipe Manifold	2" PVC Sidewall Vent Kit	3" PVC Sidewall Vent Kit
P-267C	P-911R	251-063	P-741	P-742



In keeping with its policy of continuous progress and product improvement, Richmond reserves the right to make changes without notice.

Richmond Water Heaters • 1115 Northmeadow Parkway, Suite 100, Roswell, Georgia 30076 © Rheem Manufacturing Company • 06/23 • FORM NO. T-TK-RMHBH-L Series